

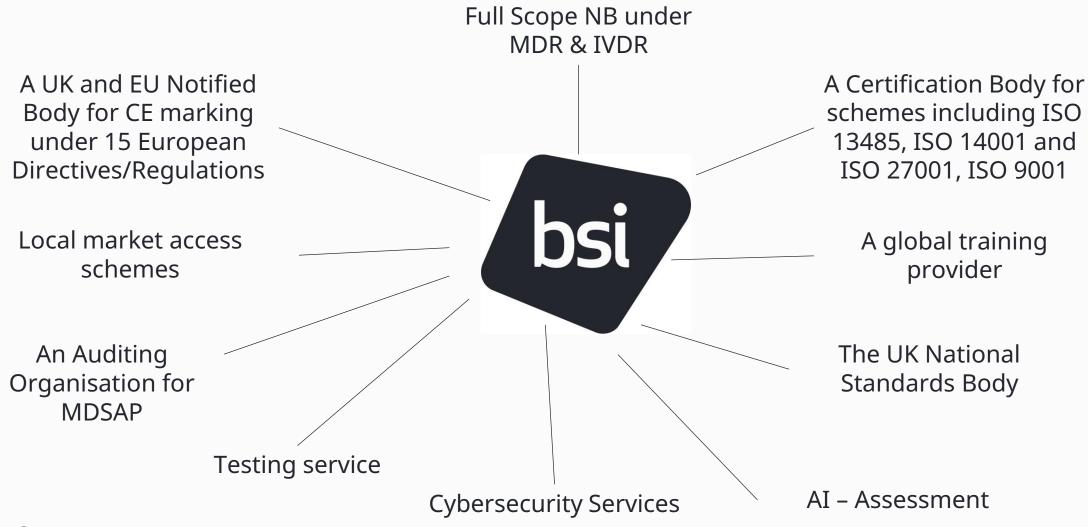
Navigating your **IVDR** application process: How to best work with a Notified Body

Charlotte Hess

Senior Business Development Manager IVD EMEA North

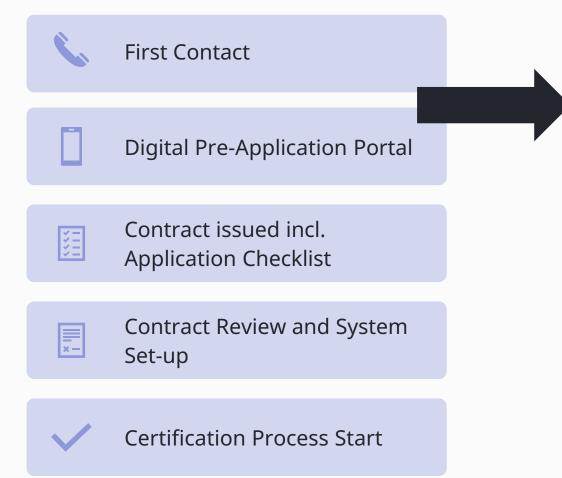


BSI at a glance





Application Process Overview

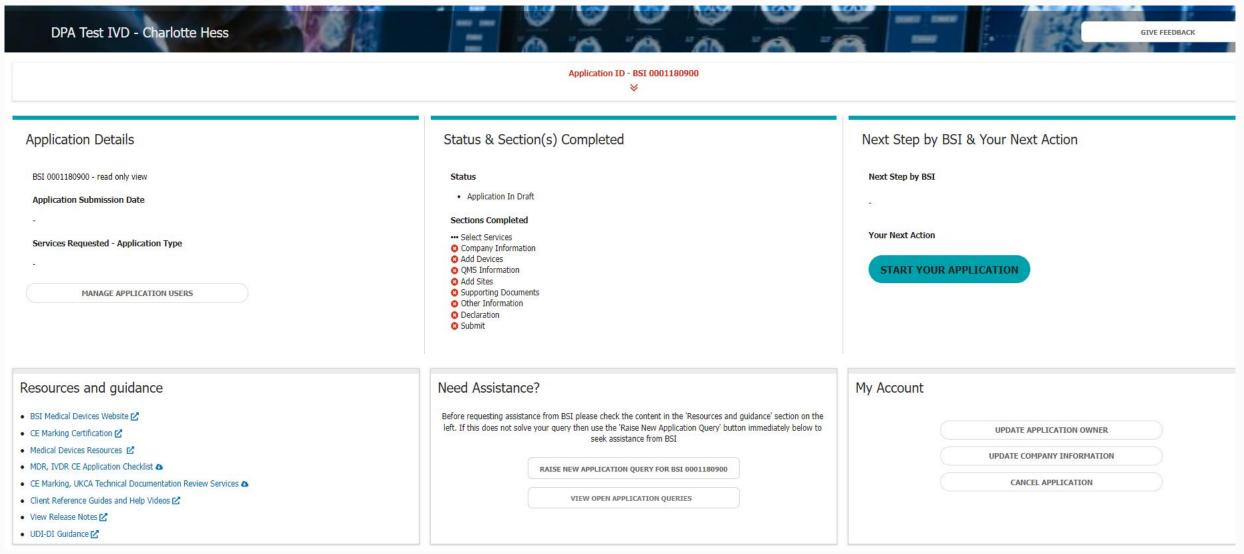


Required Data new Client:

- Certificate holder name + address
- Full Time Employee Number
- Main contact incl. phone number and email address
- Which service is requested?
- Portfolio overview



DPA






© 2024 BSI. All rights reserved.

Medical Device Related Services

	Service	Service			
		CE certification to IVDR under NB 2797		•	
		Application Type			Nexus tale and to relate the annual action have "the scienthic relation later will see it is lating all data actioned for this
	Application Type	Initial Application		-	Please take care to select the correct option here. Changing this selection later will result in losing all data entered for this service.
		Route to conformity			
		Annex IX			
	Route to Conformity	Annex XI			
	Technical Documentation	Which technical documentation review service yo	u would like to receive a quotation for?		Please take care to select the correct option here. Changing this selection later will result in losing all data entered for this
4		Standard Oedicated	Standard and Dedicated		service. Guidance for technical documentation review services can be found in the resources section.
		× EXIT	SUBMIT	Т	Complete all fields to add a service





Company Information Legal Company Name DPA Test IVD Address Test Street 1 Test Ofly 65933 Germany Website Inter text here (255) Is your company part of a larger organization? If so, please give details of the organization: *

0/255

Contacts

Enter text here

Click on the Application owner icon to copy the contact information.
Click on the Secondary contact icon to copy the contact information.

Туре	First Name	Last Name	Position	Phone	Mobile	Email
Application Owner	Charlotte	Hess	Enter text here	+49 174 3427572	-	
• Add Contact						
Please add a Secondary Contact						

Consultants / Other Conflicts of Interest

For the products and services listed within this form, will you be using or have you previously used a Consultant to help you in your design, construction, marketing or maintenance of the products, processes or Quality Management Systems (QMS)?*



For the products and services listed within this form, will you be using or have you previously used BSI for other services (excluding training, testing and services unrelated to medical devices) that may present a conflict of interest for BSI to undertake certification activities?*









h٨

	\bigcirc	3	4	5	6	7	8	RAISE NEW APPLIC
Select Services	Company Information	Add Devices	Add Sites	Supporting Documents	Other Information	Declaration	Submit	GIVE FEED

A Each selected CE/UK MDR 2002 service must have complete information for at least one device. Please add or complete relevant device(s) to continue

or devices to be certified under a CE and / or UK MDR 2002 schemes, adding individual device information here is mandatory.

or devices within the scope of ISO 13485 and / or ISO 9001 and / or MDSAP schemes ONLY, adding individual device information here is optional. You will be asked to complete a scope statement in the Other Information section.

b provide the information we require for each device in your application you now have two options:

1. Complete the required information for each device one by one using the portal to guide you through a series of questions. The system will provide immediate feedback in the form of warnings and validation errors to help you to provide complete and correct information. This option is best for a small number of devices. To use this opt ingle Device' option and follow the instructions. When information for each device has been completed, you will be returned to this page when you can re-select the same button to add information for an additional device. You will also have the option to 'clone' a device. This will create a new device with all questions and responses duplicate rovide a unique Product Name and to update any other responses as required.

2. Provide the required information for all devices together by completing a spreadsheet. You will not receive feedback as you complete the spreadsheet. Instead, once your completed spreadsheet has been uploaded, the system will run some checks and subsequently inform you of any warnings and validation errors. You will then have a rovide corrections where necessary. This option is best for a large number of devices.

or devices related to your application for IVDD, IVDR and UK MDR 2002 Part IV services, please select the 'Add Multiple In Vitro Devices' button.

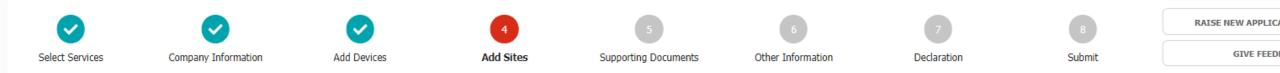
+ ADD SINGLE DEVICE	ADD MULTIPLE IN VITRO	DEVICES			
Q, Search by Product Name		SEARCH			•
Product Name	Services		Classification	Rule(s)	
			No devices have been found		

 \sim -

Device Information: IVDR

	Device Details	Certificate Number(s)		
		Enter all relevant CE/UK MDR 2002 certificates here	0/255	Add certificate number(s) if the device is already certified by BSI under CE/UK MDR 2002.
2	Classification	Device Nomenclature Code		
		Enter Device Nomenclature Code here	0/255	
	Novelty / Materials /	Basic UDI-DI *		
3	Technologies	Enter basic UDI-DI here	0/255	UDI-DI guidance can be found here - https://ec.europa.eu/health/medical-devices-topics-interest/unique-device-identifier-udi_en/
		Part Number *		er https://ec.europa.eu/docsroom/documents/33623/attachments/1/translations/en/renditions
4	Sterilisation	Enter Part Number here	0/255	
		Product Name*		
_	Other Device	Enter Product Name here		List manufacturer product name (brand name).
5	Other Device Attributes	Intended use*		Pla
		Enter the intended use here	int	Tease mail
6	Technical Documentation		the	Please make sure your ended purpose matches requirements of Annex I SAVE D
				20 Ants of A
		CANCEL		save

NE



You have two options to provide the information we require for each site in your application:

1. If you have less than 5 sites, we recommend adding the required information for each site one by one, using the portal to provide the information. The system will provide immediate feedback in the form of validation errors to help you to provide complete and correct information. This option number of sites.

2. If you have more than 5 sites, we recommend adding the required information for all sites together by completing a spreadsheet. You will not receive feedback as you complete the spreadsheet. Instead, once your completed spreadsheet has been uploaded, the system will run some checks a nform you of any validation errors. You will then have an opportunity to provide corrections where necessary. This option is best for a large number of sites. You may upload a maximum of 1000 using the template.

If you wish to choose option 2, you may download the template here to begin this process.

+ ADD SITE + ADD MULTIPLE SITES				
Q. Search by Site Name	SEARCH	LOCATION TYPE Any	•	(T -
Location Type	† Site Name	Country		
Legal Manufacturer Main Site	DPA Test IVD	Germany		▲ 🖉 🕟

Draft saved by Charlotte Hess on 29 Aug 2023 - 13:40

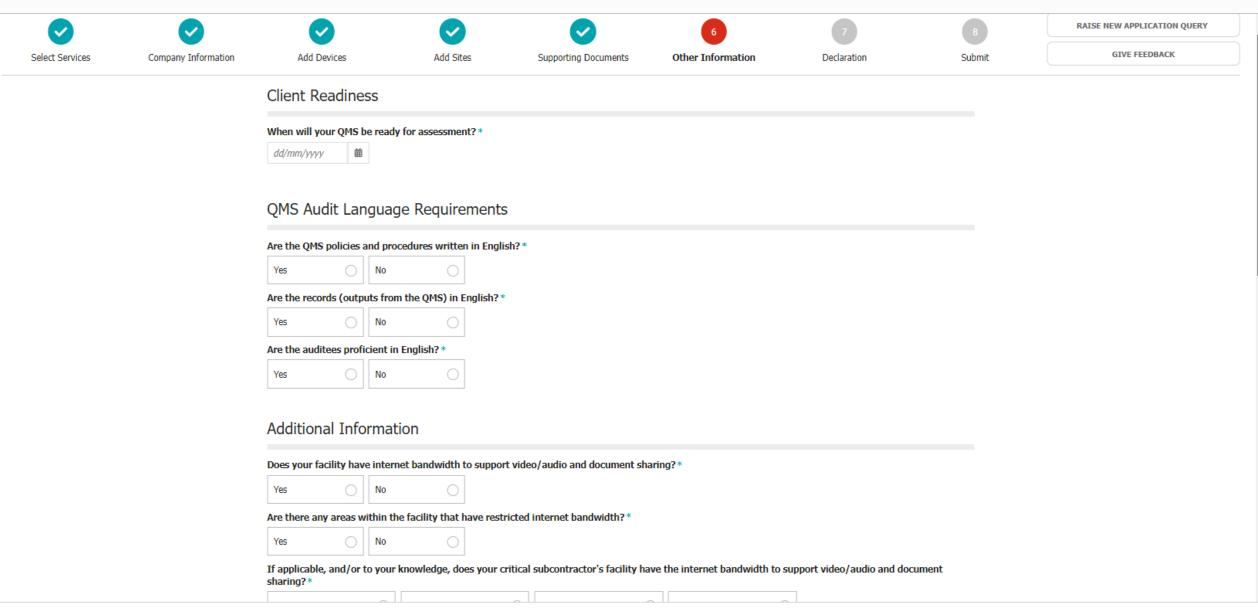
Do you have any additional sites? Do you work with critical subcontractors or crucial supplies? If yes, please add them



				5	6	7	8	RAISE NEW A
Select Services	Company Information	Add Devices	Add Sites	Supporting Documents	Other Informa	ation Declaration	n Submit	GIV
Certificates								
LUPLOAD CERTIFICATE								
Document Name	Certificate Holder	Certificate Number	Type of Certificate	Issuer Expiry Date	Status Uploaded B	By Date Uploaded		
		No certificates h	have been uploaded to t	this application				
Other Documents	r)							
)							
Document Name		File Type		1 Uploaded By	Date I	Uploaded		
		No other document	ts have been uploaded t	to this application			ole add your exist and latest audit re	
							formation on NCs	

bsi

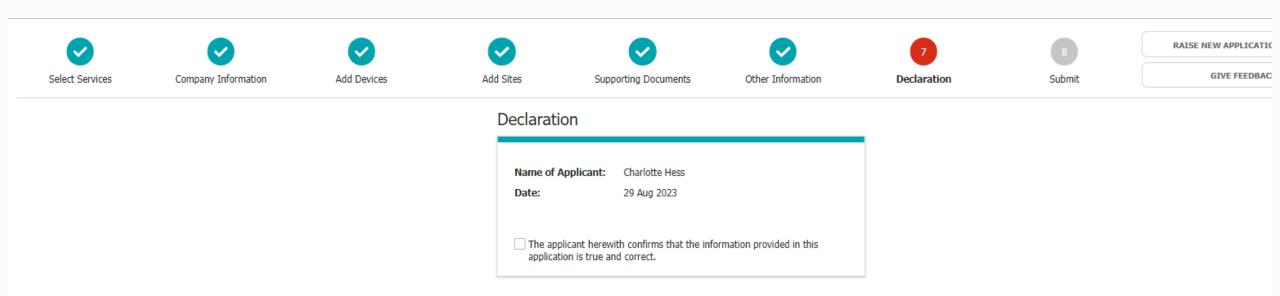
CAPs






SAVE

NEXT >







Selection Summary

When you accept and return your signed contract(s) you will be required to upload each of the documents listed in the MDR / IVDR application checklist. A copy of this checklist can be found in the resources section.







IVDR Contract Available – Next Steps

- For contract Review, the signed contract <u>and</u> all documents listed in the CE application Checklist are needed
 - Draft version will be accepted, however IVDR compliance is key
- Following a positive outcome of contract review, the certification process can start

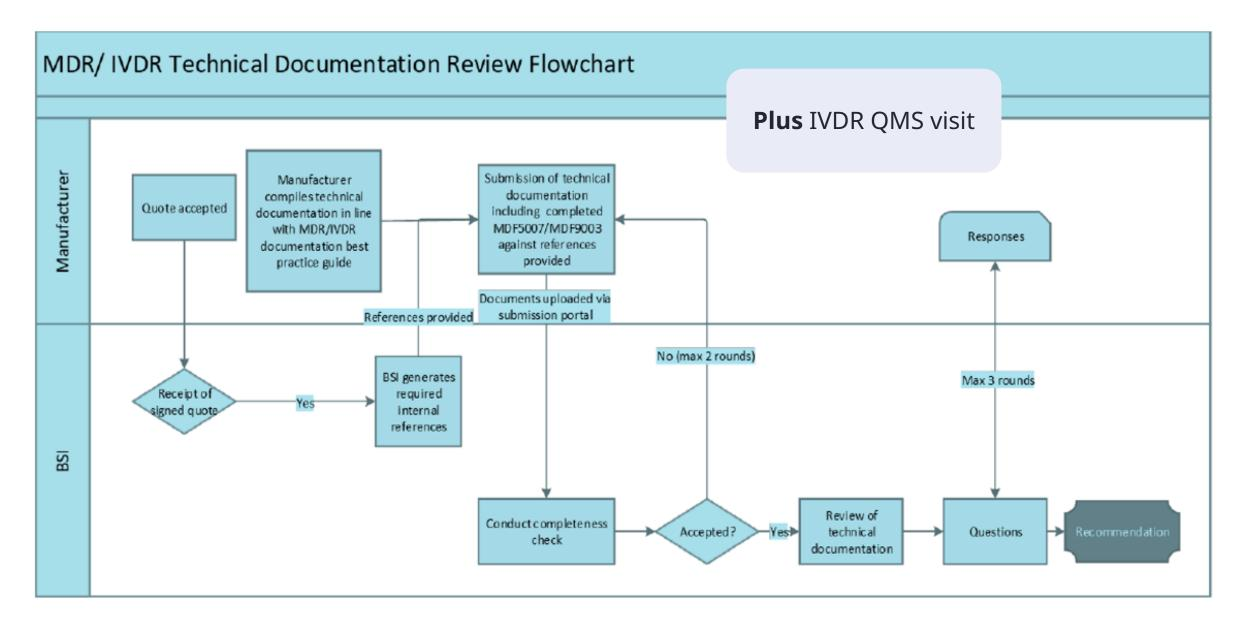
MDR, IVDR CE application Checklist

Instructions for Manufacturers: Please complete the table below with the corresponding document references for the items specified and provide copies of the actual documents as attachments along with the signed BSI contract

Document Type	Document References
Sample draft Declaration of Conformity (as per	
Annex IV of MDR/IVDR) for the highest	
classification device included in the application	
Quality Policy	
- , ,	
Quality Objectives	
Our lite Manual	
Quality Manual	
PMS Procedure	
Sample PMS plan for the highest classification	
device (or groups of devices) included in the	
application	
Vigilance reporting procedures covering incident	
reporting, field actions, periodic summary reporting,	
and trend reporting	
A description of the procedures in place for keeping	
PMS plans, PMCF plans and vigilance procedures up	
to date	
Specific to MDR applications	
Sample clinical evaluation plan for the highest	
classification device (or groups of devices) included in the application	
A description of procedures in place for keeping the	
clinical evaluation plans up to date taking into	
account the state of the art	
Sample Post Market Clinical Follow-up (PMCF) plan	
for the highest classification device (or groups of	
devices) included in the application	
Specific to IVDR Applications	
Sample performance evaluation plan for the highest	
classification device (or groups of devices) included	
in the application	
Description for Localization of Second Second	
Procedures for keeping the performance evaluation	
plans up to date taking into account the state of the art	
the art	
Sample Post Market Performance Follow-up (PMPF)	
plan for the highest classification device (or groups	
of devices) included in the application	
Note: For self-testing, near-patient testing devices th	at are class B, class C or class D, if practicable
and required, BSI may request an example of the dev	vice during the conformity assessment
process.	- •



BSI MDR/IVDR process



Technical Documentation - Requirements

Searchable, book-marked PDF

NB experts cannot draw conclusions from ambiguous documentation

> A complete and wellorganized file decreases NB review time and your costs.

Use justifications for nonapplicability

IVDR Terminology





BSI IVD – Available Resources

Compliance Navigator



Compliance Navigator

The digital revolution in regulatory document management.

Manage your risk effectively and save time with this all-digital platform. Backed by BSI's expertise as a leading standards publisher, you can rest assured you'll be in safe hands.

Find out more >

Training

Training courses

We offer training tailored to the In Vitro Diagnostic Regulation to help support and grow your business.

<u>IVDD to IVDR Transition</u> → <u>Requirements of the IVDR for CE Marking</u> → <u>Implementation of the IVDR for CE Marking</u> → <u>Requirements and Implementation of the IVDR</u> → <u>Technical documentation for the IVDR</u> → <u>Performance evaluation and clinical evidence for IVDs</u> →

View all training



BSI IVD – Available Resources

In Vitro Diagnostics Regulation | BSI Medical Devices

Brochures



Resources



IVDR conformity assessment routes

Our guiding brochure will support you in understanding conformity assessment routes and in selecting the most suitable for your in-vitro diagnostic device.

Download the brochure --









IVDR documentation submission

Download our IVDR best practices guidelines to help you prepare and structure your Technical Documentation when planning your IVDR conformity assessment application to BSI.

Download the document ---



Get in touch

Charlotte Hess

Senior Business Development Manager (IVD)

charlotte.hess@bsigroup.com

listen back to our webinars on:

https://www.bsigroup.com/de-DE/medicaldevices/Media-Center/Webinare/







BSI Group 389 Chiswick High Road London, W4 4AL +44 345 080 9000 bsigroup.com

